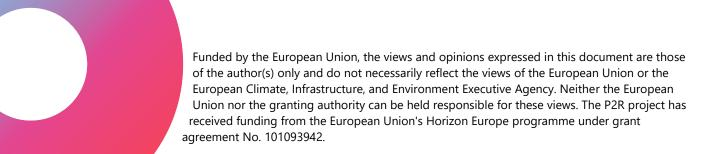




# Call for Applications 1: Pathways2Resilience (P2R) Frequently Asked Questions and Guidance Version 2 | 7 December 2023





### Introduction

This document will be updated several times during the call timeline with questions from interested parties and responses to those questions. The last content related question will be accepted **Friday 19 January 2024**, and the final version of this document will be posted during the **week of 22 January 2024**. Updates will be posted on the <u>P2R website</u> and other publication sites.

Additions to the last version are shown in blue text.

Questions related to system registration, application submittal, and technical issues will be answered until the call deadline, **Thursday 22 February 2024 17:00 CET**.

All call and project related inquiries must be sent to: <u>pathways2resilience@climate-kic.org</u>. Please do not contact P2R consortium members or EIT Climate-KIC staff outside of this designated contact.

Introduction		2
1	Submission Platform (Plaza)	3
2	Application	4
3	Participant Identification Code (PIC)	7
4	Eligibility	8
5	Cost Eligibility	11
6	Scope	11
	Selection Criteria	
	Subgrant Agreement	
	Other	

<sup>&</sup>lt;sup>1</sup> Frequently Asked Questions will be updated on an ongoing basis, with a final version posted.



2



### 1 Submission Platform (Plaza)

### 1.1 What is the submission platform?

As the coordinator of the P2R consortium, EIT Climate-KIC is using its online submission platform, Plaza, for the first call.

### 1.2 Must registration occur to use Plaza and apply?

Yes, interested parties, including all consortium members that will be part of an application, must register their organisation first, and then individual users must also register.

Should you wish to see the application form before registering, it will be posted on the <a href="Pathways2Reslience">Pathways2Reslience</a> and the <a href="EIT Climate-KIC">EIT Climate-KIC</a> websites. However, please note, as per section 6.1 Submission Format of the call 1 document, submissions outside of Plaza will not be accepted.

### 1.3 What are the steps to register?

Interested parties, including any consortium partners, must first register their organisation in Plaza if it is not already registered.

Plaza links individual users to organisations, therefore, organisational registration must be successfully completed first. Please note that organisation registration may take up to 48 hours to complete. It is recommended that users begin the registration process at the end of the week of 27 November 2023.

### 1.3.1 To register your organisation:

- 1. Designate a Master Contact<sup>2</sup>.
- 2. Go to the Plaza organisation registration page (EOI).
- 3. Enter the required information for your organisation<sup>3</sup>.
- 4. If you have your organisation's PIC, enter it.4
- 5. After registration, the Master Contact will receive an email from <a href="mailto:plaza@climate-kic.org">plaza@climate-kic.org</a>. Please check spam/junk folders.
- 6. Your registration will then be processed by Climate-KIC. You can view your registration through the above link and selecting "Find my registration". Un-submitted registrations are possible to be updated through this option as well.
- 7. The user who registered the organisation will be notified about the progress of the registration.

Note that you can save your registration, however, only submitted registrations will be processed. You can view your registration through <u>Plaza organisation registration page</u> and selecting *Find my registration*. Un-submitted registrations are possible to be updated through this option as well.

<sup>&</sup>lt;sup>4</sup> You will be reminded to enter it again prior to submitting your application. Please see section 2



<sup>&</sup>lt;sup>2</sup> The Master Contact is the main contact for the organisation and will have access to update particular organisation roles and information, including the Participant Identification Code (PIC).

<sup>&</sup>lt;sup>3</sup> Required information is indicated with a star.



#### 1.3.2 To register individuals:

Once the organisation is registered, individuals within that organisation who needs to view or edit the application must register in Plaza.

- 1. Go to the <u>Plaza User registration page</u>.
- 2. Enter the required information (identification, personal data, registration, submit registration) indicated by a star.
- 3. When prompted under Registration Section > EIT Climate-KIC Entity Partner, enter your organisation name. The organisation will be matched based on email suffix, so please take care to enter the email associated with your organisation correctly and do not use a personal email.
- 4. When prompted under Relation Type, select Prospective Partner/Subgrantee.

#### Note that the individual registration process is a two-step process.

- 5. After initial registration, the individual will receive an initial confirmation email from plaza@climate-kic.org. Please check spam/junk folders.
- 6. The individual will receive a second confirmation email after the registration process has been successful with a code to set their password. Use the code provided in the email to set the password and complete registration. Please note that the processing of user registration can take up to 48 hours.

# 1.4 Is the EOI registration the same as the organisation registration?

Yes, please see the details under 1.3.1.

### 2 Application

### 2.1 When will the application be available in Plaza?

The Pathways2Resilience (P2R) call 1 form has been available since Wednesday 29 November 2023.

### 2.2 Where can I view the application form?

The application may be viewed, edited, and submitted in <u>Plaza</u>. Please refer to the registration process above to access the application.

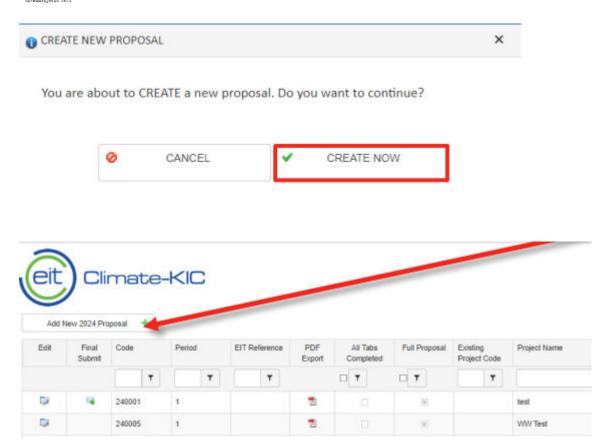
You may preview the questions in <u>sample form</u>, which is posted on the <u>Pathways2Reslience</u> and the <u>EIT Climate-KIC</u> websites. However, please note, as per section 6.1 Submission Format of the call 1 document, submissions outside of Plaza will not be accepted.

#### 2.2.1 To access the P2R call 1 in Plaza:

- 1. Log into Plaza
- 2. To begin an application, click Apply on the P2R banner
- 3. Select Add New 2024 Proposal. A new window will open.
- 4. Select Create Now
- 5. Select P2R Pathways2Resilience Call 1 from Programme Type
- 6. Complete the required information as indicated with a star.
- 7. For each tab, click Check and Save to ensure the information is complete and saved.







### 2.3 Can applications be saved?

Yes, applications in Plaza may be saved and edited prior to submitting. However, we recommend use of either Note or Word for initial drafting and to check spelling. Note that long form text answer questions contain character limits of 5,000, which will need to be checked again prior to submittal. Make sure to check for any unwanted characters when copying/pasting from Word or Note into Plaza.

There are two types of saves in Plaza:

- Save: Saves your progress
- Check and Save: Checks for any missing or incorrect entry and displays resulting errors.
   Only when all information is correctly entered (checked and saved), you will be able to click submit. You will be able to edit your application until submittal.

### 2.4 Can I edit an application that has already been submitted?

Yes. Applicants may request to un-submit a submitted application any time before the deadline. Applications will not be un-submitted after the deadline, as specified in section 6.3 Deadline of the call 1 document.

To request a submitted application to be un-submitted, please contact <a href="mailto:pathways2resilience@climate-kic.org">pathways2resilience@climate-kic.org</a> and provide your application ID and organisation IDs.

Your application ID is a 6-digit number that is auto-generated by Plaza. Your organisation ID is a number beginning with a P, followed by at least three digits (e.g. P-123), which is generated by the system during registration.





Please note that applicants are responsible for re-submitting their application before the deadline.

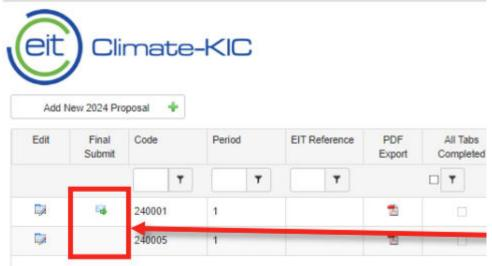
### 2.5 How do I add users to co-edit/view the application?

To add an editor to the application, the organisation and individual must be fully registered. The organisation must be added to the application first, then the individual may be added.

- 1. When in the application, go to the 1. CONTACTS tab.
- 2. Scroll down to Consortium Information.
- 3. Click the green + under the *Edit* column to select the "Climate-KIC Partner" to add to your list of involved partners<sup>5</sup>. Note that all organisations and individual users must be fully registered to complete this step. See the answer to Question 1.3 What are the steps to register? in this document for details.
- 4. Enter the Role of The Partner Organisation. Please ensure that the coordinator is specified.
- 5. Scroll down to Assign Co Editors.
- 6. Click the green + under the *Edit* column to select an individual user. Note that the individual user must first be registered in Plaza and must be correctly associated with the organisation that was added under *Consortium Information*. See the answer to Question 1.3 What are the steps to register? in this document for details.

### 2.6 How do I submit my application?

To submit, you must *Check and Save* for all tabs of the application and then go to the application list view and press the icon in the *Final Submit* column. When the final submission is successful, you will no longer see the *Final Submit* icon for your application. See below.



# 2.7 How can I get help on application related issues, such as assigning a co-editor?

For questions related to the content of the call, please contact <a href="mailto:pathways2resilience@climate-kic.org">pathways2resilience@climate-kic.org</a> and provide your application and organisation IDs. Your application ID is a 6-digit number that is auto-generated by Plaza. Your organisation ID is a number beginning with a P, followed by at least three digits (e.g., P-123), which is generated by the system during registration.

<sup>&</sup>lt;sup>5</sup> In this case, Partners indicates consortium members. Note that to add the organisation, it must first be registered in Plaza.





# 2.8 Will the call process be a two-step application (first step is preselection a second step is full application)?

No, the application is not a two-step process. Interested parties must submit one application before the deadline. The information in the submitted application will be used to make decisions based on the processes described in section 7 Review Process of the call 1 document.

# 2.9 Is the Resilience Maturity Curve (RMC) self-assessment part of the application information an applicant needs to provide before submission date?

Yes, the RMC self-assessment is part of the application questions. You may preview the questions in <u>sample form</u>, which is posted on the <u>Pathways2Reslience</u> and the <u>EIT Climate-KIC</u> websites. However, please note, as per section 6.1 Submission Format of the call 1 document, submissions outside of Plaza will not be accepted.

### 2.10 How is the RMC used in the selection process?

Please refer to section 7 Review Processes of the call 1 document. Additionally, the RMC results will be used to monitor progress if awarded a subgrant agreement.

#### 2.11 Where can I learn more about the RMC?

You may preview the questions in <u>sample form</u>, which is posted on the <u>Pathways2Reslience</u> and the <u>EIT Climate-KIC</u> websites. You may also see how the RMC will be scored <u>here</u>.

### 3 Participant Identification Code (PIC)

#### 3.1 What is a PIC?

A PIC is a 9-digit number that serves as a unique identifier for legal entities participating in European funding programmes.

### 3.2 Why do applicants need a PIC?

The PIC will be validated during the P2R call 1 award phase prior to finalising awards.

### 3.3 How can applicants obtain a PIC?

- 1. If you already have an EU Login Account, go to the <u>EU PIC website</u>. If you do not yet have an EU Login Account, you will need to create an account by going visiting the <u>EU Login</u> page.
- 2. Check whether your organisation already has a PIC by using the Search a PIC function.
- 3. If your organisation does not have a PIC, select *Register your organisation* and follow the steps.

Please note this process is not owned by EIT Climate-KIC or the P2R consortium and we are unable to provide technical assistance on this process. Please use the help features on the EU page for help.





### 3.4 How can applicants update their PIC in Plaza?

Note that only the Master Contact of each organisation can update their PIC. To update your own organisation's PIC:

- 1. The Master Contact for the organisation must log onto Plaza. Note that individuals without the Master Contact role will not be able to see the PIF option.
- 2. Click on the green Partner Information Form (PIF) button in the General Tools section.
- 3. In the *Partner ID* column, search for your organisation's identification number, which begins with a P and is followed by at least three digits (e.g., P123).
- 4. Press enter or the filter icon.
- 5. Select the correct organisation ID and click the edit icon.
- 6. Scroll to the 9-digit PIC code with EC field.
- 7. Enter the new value for the 9-digit PIC.
- 8. Click Save.

### 4 Eligibility

### 4.1 Which countries are eligible for funding under call 1?

Regions and communities within the following countries are eligible under call 1:

Albania Georgia **Netherlands** Armenia North Macedonia Germany **Austria** Greece Norway **Poland** Belgium Hungary Bosnia and Herzegovina Iceland **Portugal** Bulgaria Ireland Romania Croatia Italy Serbia Cyprus Kosovo Slovakia Czechia Latvia Slovenia Denmark Lithuania Spain Estonia Sweden Luxembourg Faroe Islands Malta Türkiye **Finland** Moldova Ukraine 6 France Montenegro

# 4.2 Is the United Kingdom (UK) eligible to apply for funding under the P2R call?

No. Please see Section 5 Admissibility and Eligibility of the call 1 document for details.

### 4.3 Is P2R open to UK regions/cities?

No, it is not eligible. Please see section 5 Admissibility and Eligibility of the call 1 document and the answer to question 4.2.

<sup>&</sup>lt;sup>6</sup> Given the illegal invasion of Ukraine by Russia and the involvement of Belarus, there is currently no appropriate context allowing the implementation of the actions foreseen in this programme with legal entities established in Russia, Belarus, or in non-government-controlled territories of Ukraine. Therefore, even where such entities are not subject to EU restrictive measures, such legal entities are ineligible to participate as recipients of financial support to third parties (subgrants) or subcontractors.



8



# 4.4 Regarding the UK, does this mean they are ineligible for the duration of the five-year P2R project?

They are ineligible for the five-year project. Please see section 5 Admissibility and Eligibility of the call 1 document and the answer to question 4.2 for details.

### 4.5 Is P2R open to Northern Ireland?

Please see the response to question 4.1.

### 4.6 Are there other countries that are not eligible to apply?

Yes, restrictive measures exist for non-government-controlled territories of Ukraine, Russia, Belarus, and Hungary. Please see section 5. Admissibility and Eligibility of the call 1 document for details.

### 4.7 Are Ukrainian regions eligible for P2R?

Yes, but with restrictions. Please see section 5 Admissibility and Eligibility of the call 1 document and the response to question 4.6.

# 4.8 Why is P2R not open to island regions and how can they conform with the Horizon funding regulations?

Call 1 focuses on European biogeographical regions. Please consult the external reference on European biogeographical regions here: <a href="https://www.eea.europa.eu/data-and-maps/figures/biogeographical-regions-in-europe-2">https://www.eea.europa.eu/data-and-maps/figures/biogeographical-regions-in-europe-2</a>.

# 4.9 Why are French outermost regions excluded, but Portuguese and Spanish outermost regions are not?

Please see the answer to question 4.8.

### 4.10 Are there limited "places" per country?

The pre-selection phase, if triggered with more than 80 applicants, will allocate a limited number of "places" per country; the actual number of places will depend on how many applications are received from each country. Please refer to section 7.1.1 of the call 1 document.

# 4.11 Can a consortium of regions or any other type of consortium apply for P2R call 1?

Yes, consortium may apply. Consortia applications, also referred to as multi-beneficiary applications, among regions/communities are encouraged and eligible to apply but **must have** a single designated Coordinator. Only those defined as Public authorities at Nomenclature of Territorial Units for Statistics (NUTS) 1, 2 and 3 level, and Local Administrative Units (LAU); or Bodies governed by public law in compliance with Article 2.4 of the Directive 2014/24/EU may be a consortium coordinator.

See further information in section 5 Admissibility and Eligibility of the call 1 document.





#### 4.12 Must applicants be part of a consortium?

No. Please see section 5 Admissibility and Eligibility of the call 1 document.

4.13 Is it possible to apply as municipality alone or must the application be part of a whole region?/Would it be advisable for advise a medium-size city to answer on its own or in cooperation with the regional level?

A municipality may apply alone. Please see section 5 Admissibility and Eligibility of the call 1 document for details. Please also see the response to 4.25.

### 4.14 Which type of entity is eligible to apply?

Eligible sole applicant or consortium coordinator applicants are a) Public authorities at NUTS 1, 2 and 3 level, and LAU; b) Bodies governed by public law in compliance with Article 2.4 of the Directive 2014/24/EU.

Eligible consortium members are c) Private non-profit bodies; d) Small and Medium Enterprises following the EU definition by the Commission Recommendation 2003/361/EC and in the SME user guide 2.

See all information in Section 5 Admissibility and Eligibility of the call 1 document.

# 4.15 Could a municipality be a suitable public authority to lead a Pathways2Resilience proposal, with a consortium of local SMEs and non-profit actors?

Yes. See the answer to question 4.14.

**4.16** Can national agencies be eligible as consortium members? Yes, as consortium members. See the answer to question 4.14.

### 4.17 Are research institutes (non-profit) eligible as applicants?

Non-profits are eligible as consortium members. If public bodies, potentially eligible as lead applicants/coordinators. See the answer to question 4.14.

### 4.18 Are cities eligible to apply or is it just for regions?

All public authorities at NUTS 1, 2 and 3 level, and LAU are eligible, including cities.

See further information in Section 5 Admissibility and Eligibility of the call 1 document.

### 4.19 Is civil society eligible to apply?

Yes, if they are legal entities defined as either: b) Bodies governed by public law in compliance with Article 2.4 of the Directive 2014/24/EU; or c) Private non-profit bodies. The selection criteria favour the inclusion of civil society.

See all information in Section 5 Admissibility and Eligibility of the call 1 document.



### 4.20 Which regions are eligible and how they will be selected?

Please see the section on Eligibility in this document and please refer to the section 7 Review Process in the call 1 document for full details.

# 4.21 How will vulnerability of the regions be assessed in the pre-screening stage?

Please refer to section 7.1.1 of the call 1 document.

### 4.22 Is the vulnerability Index on a national scale only?

Vulnerability can be assessed at a local level/different NUTS levels.

# 4.23 Is a response to the expression of interest by 15 September 2023 a requirement to be eligible to call 1 for applications?

No. This is not a requirement to be eligible for call 1.

# 4.24 Is Mip4Adapt is only for the adaptation mission signatories and P2R is open to all regions?

The P2R Consortium cannot speak on behalf of MIP4Adapt. Being a mission signatory is not a requirement for P2R call 1. Please see section 5 Admissibility and Eligibility of the call 1 document. Consult the MIP4Adapt website for further info: https://climate-adapt.eea.europa.eu/en/mission/the-mission/about-mip4adapt.

# 4.25 Is it advisable as a smaller territory (e.g., LAU) to apply at a larger scale (e.g., NUTS2) in a multi-beneficiary-application?

All territories at all different scales are considered equally in the selection process. Applying at either smaller or larger scales confers no advantage or disadvantage. Consult section 7 Review Processes in the call 1 document for the full understanding of the selection process.

### 5 Cost Eligibility

### 5.1 Which costs are eligible under call 1?

Please see section 4. Eligible Subgrant Costs in the call 1 document for details. Please also see the Cost Category Guidance.

### 5.2 Are the costs 100% reimbursable or is co-funding needed?

Eligible costs are 100% reimbursable. Please see section 4. Eligible Subgrant Costs in the call 1 document for details. Please also see the <u>Cost Category Guidance</u>.

### 6 Scope

### 6.1 Which activities will be funded by P2R?

Eligible subgrant activities will follow the provision for activities under Horizon Europe (HE) costs categories, and will be organized along the following:



- Activities to develop regional pathways, plans and innovation portfolios towards climate resilience building on existing assessments of trends and projections of future climate change risks.
- Activities supporting the process of developing the pathways as specified in the scope topic text including relevant stakeholder engagement and capacity building.
- Activities related to communication, dissemination and exploitation and project management activities.

Note that activities related to demonstration and deployment of climate adaptation solutions are **not eligible** for funding under this call.

See more details in Section 3.3 of the call 1 document.

### 6.2 What are some examples of eligible activities?

Please see the response to 6.1.

# 6.3 How much time will selected regions and communities have to design their resilience pathway?

Each funded subgrant project will have an 18-month term to work towards the objectives.

# 6.4 What is the range of budget that can be considered per subgrant project?

Subgrantees will be able to claim up to 210,000€ in costs related to eligible activities and eligible costs.

# 6.5 Can the funding received from the P2R programme be combined with funding from other EU programmes?

A region or community may combine several sources of funding when developing their resilience pathways. However, costs or contributions declared under other EU grants **cannot** be claimed under the subgrant received by P2R. In other terms, subgrantees may not claim the same cost twice to different funding sources.

# 6.6 What is the impact of an applicant's contribution in the Mission Implementation Platform (MIP4Adapt)?

The P2R Consortium cannot speak on behalf of the MIP4Adapt. Please see the call 1 document for details on all requirements and scope. Consult MIP4Adapt website for further info: https://climate-adapt.eea.europa.eu/en/mission/the-mission/about-mip4adapt.

# 6.7 Consequences of climate change in other parts of the world will affect Europe. Will topics like that be a part of the P2R project?

Call 1 focuses on increasing the resilience of European regions and communities. As climate resilience is complex and intersectional, the regions' consideration for climate justice is part of the selection process. Please see section 7.4 of the call 1 document.





# 6.8 Who will be part of the supported activities, the applicants, or subgrantees that have been selected for the subgrant?

The support activities will be available to the awarded subgrantees. See section 2 P2R Methodology of the call 1 document.

# 6.9 Is this 18-month for project for learning and knowledge exchange?

Learning and knowledge exchange are only one of the several activities under the scope of the subgrantee projects. Please see call 1 document section 3.1 and 3.2 for details.

6.10 The deliverables of the project is demonstrating the progress in work on four documents: Baseline report, Climate Resilience Strategy, Climate Resilience Acton Plan, and Climate Resilience Investment Plan, not finished documents?

Correct. Finished documents might or not represent progress, depending if they were finished before or after the support. See section 3 Scope of the call 1 document for more details.

6.11 If subgrantees do not have any of the documents: Baseline report, Climate Resilience Strategy, Climate Resilience Acton Plan, and Climate Resilience Investment Plan and in the end of the project we will have finished first only two of them; this will be ok?

Most likely yes, but of course to be analysed on a case-by-case basis. See section 3 Scope of the call 1 document for more details.

# 6.12 If an applicant already has an adaptation strategy, would it be taken up at a later stage if awarded?

Yes. The key will be the progress achieved by implementing the methodology.

### **7** Selection Criteria

# 7.1 Will resilience maturity be a criterion in the selection process?

Yes, resilience maturity of regions and communities will be a criterion in P2R call 1 measured by the Resilience Maturity Curve (RMC). See section 7 Review Processes of the call 1 document for full details.

### 7.2 How will the 100 regions be chosen?

Call 1 will award up to 40 regions/community subgrantees. Call 2 will award up to 60. Please refer to Section 7 Review Process of the call 1 document for details on how the subgrantees will be chosen.



### 7.3 How will adaptive capacity be measured in the context of the call?

Please refer to section 7.1.2 of the call 1 document and to the Resilience Maturity Curve (RMC) self-assessment guidelines, which is posted here.

# 7.4 How can applicants enable/ensure a holistic approach in the applications?

Please see the response to question 7.2 and see section 7 Review Processes of the call 1 document for full details.

# 7.5 Will only the vulnerability will be used as a criterion or will the commitment of the region to transition also be considered?

Diversity, vulnerability, and commitment are some of the criteria considered in the selection processes. Please see section 7 Review Processes of the call 1 document for full details.

# 7.6 The INFORM Climate Change Risk Index does not consider Extreme heat as one of the natural hazards. Is this considered in some way for the selection process? (to provide also equal opportunities to regions and communities subject to such hazard)?

While the INFORM Climate Change Risk Index does not consider heat, the selection process also takes into account the Vulnerability Index produced by the JRC Disaster Risk Management Knowledge Centre (DRMKC), which uses data from the following hazards: Coastal flood, Cold wave, Drought, Earthquake, Wildfire, River flood, Flash flood, Heat wave, Landslide, Tsunami, Volcano, Windstorm.

Please see section 7 Review Processes of the call 1 document for full details.

# 7.7 Where do applicants find information on how many regions per country will be awarded a subgrant?

Call 1 was not designed to award based on a certain number of regions per country. Please see section 7 Review Processes of the call 1 document for full details on how decisions will be made.

7.8 Is it the case that from every country that applies, it is very likely that at least one region will be selected from each country to ensure diversity?

Yes.





# 7.9 During evaluation, how will the selection differentiate between NUTS levels or between local or regional bodies applying?

Where equivalence is necessary, the following three population scales will be used for comparability:

- 1. Over 3 million inhabitants
- 2. 3 million to 800,000 inhabitants
- 3. Less than 800,000 inhabitants

Please see section 7 Review Processes of the call 1 document for full details on how decisions will be made.

### 7.10 Is a bigger area/population ranked over small ones?

No. Please see section 7.1.1 Step 2: Region's Population size assessment of the call 1 document for details.

### 7.11 Is the evaluation of vulnerability based on the applicant's RMC self-assessment?

Vulnerability is assessed via external climate risk data and the applicant's RMC self-assessment. Please see section 7 of the call 1 document.

# 7.12 Could the participation of a regional government in other Mission represent a positive/negative factor for territories selection as participants to this call?

Possibly. There is a question that will be evaluated related to a region/community's Commitment. Please see section 7 of the call 1 document.

# 7.13 Under Strategic Selection, will the main criteria be diversity within the region?

No. Please refer to section 7.3 Strategic Selection of the call 1 document. The diversity criteria are inclusive of 6 considerations.

### 8 Subgrant Agreement

### 8.1 What terms and conditions will a subgrantee adhere to if awarded?

Please see the <u>P2R model subgrant agreement</u>. Note that some items are non-negotiable. Please see section 10. Awarded Subgrant Agreement Requirements of the call 1 document for details.

# 8.2 Will it be possible to be chosen in the first call without taking part in and be signatory in MIP4Adapt mission?

Yes. This is not a requirement.



# 8.3 What can subgrantees expect? Will they create their own process, or will they take part in a "ready-made" process and "fill" it with their content and topics?

First, subgrantees are expected to implement the P2R methodology, by taking part in the capacity building process, and provide feedback on the sessions, resources and contribute to the enrichment of the climate resilience toolbox. Secondly, subgrantees are expected to demonstrate progress through a set of deliverables, which include a Climate Resilience Strategy, Action Plan, and Investment Plan. This progress will be decided and implemented at the subgrantee's discretion.

Please see section 2 P2R Methodology and section 3 Scope of the call 1 document for details.

### 9 Other

# 9.1 Will the slides from the Kick Off event be shared? Will the Kick Off session be recorded and published?

Yes. Please see the following:

- Recording on YouTube
- Presentation: <u>Introduction to Pathways2Resilience</u>, <u>Regional Resilience Journey</u>, and <u>first call for applications</u>
- Presentation: Pathways2Resilience services

### 9.2 When will the second call be published?

At this time, we anticipate call 2 to be released in 2025.

# 9.3 Have you managed to involve private funding or stakeholders to address climate adaptation in your projects?

This guestion is outside of the scope of the call's FAQ.

### 9.4 How is a "pathway" different from a "roadmap"?

In the case of the call, pathway indicates progress toward a plan. P2R's full definition of pathway, along with guidance materials, will be part of the Regional Resilience Journey to be shared with subgrantees and beyond, please consult the webpage here: https://www.pathways2resilience.eu/regional-resilience-journey-map/.

# 9.5 What is the difference between what the P2R proposes and what the MIP4Adapt platform proposes?

The P2R Consortium cannot speak on behalf of the MIP4Adapt platform/process. Please see the call 1 document on the call and visit the <u>P2R website</u> for more information.

# 9.6 Where do financing risk management fall in reduction of loss and damage and response to climate emergencies?

This question is outside of the scope of the call's FAQ. Please consult the P2R webpage on the methodology: <a href="https://www.pathways2resilience.eu/regional-resilience-journey-map/">https://www.pathways2resilience.eu/regional-resilience-journey-map/</a>.



- **9.7 Will the Call 1 Information Session PowerPoint be shared?** The presentation may be viewed here.
- 9.8 Could the "Guide to the Regional Resilience Journey (RRJ)" (https://www.pathways2resilience.eu/regional-resilience-journ...) please be published in a more "user-friendly" format such as a standalone PDF?

Yes, the guide will be published as a standalone PDF in upcoming versions. The website will also continuously be updated.